HOME SECURITY 101

WHAT DO I DO - HOW DO I DO IT

BRENT COOKE A

MORE IMPORTANTLY WHAT DO I NEED

HOME SECURITY

START WITH SMALL THINGS

LIKE

BRENT COOKE



YOUR HOME'S ELECTRICAL PANEL







DO YOU HAVE A LOCK ON YOURS?

THE "EASIEST" WAY TO COMPROMISE A HOME SECURITY SYSTEM IS TO TURN OFF THE POWER TO THE BUILDING

NO POWER = NO INTERNET = NO NOTIFICATIONS TO YOU = NO SECURITY

This Photo by Unknown Author is licensed under <u>CC BY-SA</u>

EVERYONE'S HOME SECURITY NEEDS ARE DIFFERENT



This Photo by Unknown Author is licensed under CC BY-SA-NC



This Photo by Unknown Author is licensed under CC BY



This Photo by Unknown Author is licensed under CC BY-SA

VIDEO SECURITY

I WANT TO SEE WHAT'S GOING ON AT:

MY FRONT/BACK DOOR

IN MY HOUSE

ACTIVITY (MOTION) SECURITY

I WANT TO KNOW WHEN SOMEONE IS AT:

MY FRONT/BACK DOOR

IN MY HOUSE

PORTAL SECURITY

I WANT TO KNOW WHEN SOMETHING OPENED AT:

MY FRONT/BACK DOOR

A WINDOW/MY GARAGE DOOR

ADVANCED HOME SECURITY MAY BE REFERRED TO AS A "SMART HOME"



This Photo by Unknown Author is licensed under CC BY-SA-NC

nest 72 72

<u>This Photo</u> by Unknown Author is licensed under <u>CC BY-SA</u>



This Photo by Unknown Author is licensed under CC BY-SA-NC

WIRELESS DOOR LOCK

THE ABILITY TO

- USE MULTIPLE ACCESS CODES TO UNLOCK
- MONITOR, LOCK OR UNLOCK VIA SMART PHONE

WIRELESS THERMOSTAT

THE ABILITY TO

- CONFIGURE THE SETTINGS (PROGRAM IT)
- MONITOR OR CHANGE VIA SMART PHONE

WIRED/WIRELESS GARAGE DOOR

THE ABILITY TO

- USE A REMOTE TO OPEN/CLOSE THE DOOR
- MONITOR OR OPEN/CLOSE VIA SMART PHONE

HOME SECURITY & A SMART HOME

PART 1 – HOME SECURITY

- DETERMINE WHAT YOU NEED
- DETERMINE WHAT YOUR BUDGET IS
- HOW MUCH ACTIVITY CAN YOUR ROUTER HANDLE
- KEEP IT SIMPLE OR- MAKE IT COMPLEX
- UNDERSTAND YOUR DECISION
- RESEARCH WHAT'S AVAILABLE FOR YOU
- PROCEED YOURSELF OR HIRE

PART 2 – A SMART HOME

- DETERMINE WHAT YOU WANT
- SET A BUDGET TO SUPPORT WHAT YOU WANT
- HOW MUCH ACTIVITY CAN YOUR ROUTER HANDLE
- KEEP TO SIMPLIFIED -OR- MAKE IT COMPLEX
- UNDERSTAND YOUR DECISION
- RESEARCH WHAT DEVICES WORK TOGETHER
- PROCEED YOURSELF OR HIRE

PART 1 — HOME SECURITY: MY NEEDS

IF MORE THAN ONE LOCATION - ASK YOURSELF WHY (<u>UNDERSTAND</u>) – WHAT DOES 2 OR MORE GIVE ME THAT ONE CANNOT – IS THIS A <u>NEED</u> OR A <u>WANT</u> – AM I PREPARED TO KEEP IT <u>SIMPLE</u> OR MAKE IT <u>COMPLEX</u>

CAMERA: LOCATION(S)

DOOR SENSOR: LOCATION(S)

WINDOW SENSOR: LOCATION(S)

WATER TANK LEAK SENSOR:

MOTION SENSOR: LOCATION(S)

WALL PLUG: LOCATION(S)

LIGHT SWITCH: LOCATIONS(S)

PART 1 — HOME SECURITY: MY BUDGET

DETERMINE HOW MUCH YOU ARE COMFORTABLE SPENDING

- YOUR BUDGET WILL HAVE AN EFFECT ON YOUR DESIGN
- YOUR BUDGET WILL HAVE AN IMPACT ON THE DEVICES THAT YOU CAN AFFORD
- YOUR BUDGET (MAY) HAVE AN IMPACT ON THE FUNCTIONALITY OF THE DEVICES YOU SELECT

PART 1 — HOME SECURITY: RESEARCH

DETERMINE WHAT FUNCTIONALITY YOU WOULD LIKE YOUR DEVICE TO HAVE

- NOTIFICATION WHILE YOU ARE INSIDE YOUR HOME -AND/OR- NOTIFICATION WHILE YOU ARE AWAY FROM YOUR HOME
- MANAGE YOUR DEVICE REMOTELY?
- CAMERA: CUSTOMIZE A NOTIFICATION AREA? SEE LIVE VIDEO? SEE PAST VIDEO (RECORD)?
- **UNDERSTAND HOW MUCH ACTIVITY YOUR ROUTER CAN HANDLE (DEVICES AND SPEED)**
- HOW MANY DEVICES DO YOU ALREADY HAVE (WIRELESS: PRINTERS, TV'S, COMPUTERS, ETC)
 "LOAD"
- HOW MUCH CONNECTION SPEED YOU HAVE

"SPEED DOWN/UP"

PART 1 — HOME SECURITY: PROCEED

DESIGN BASED ON YOUR NEED / WANT, BUDGET, RESEARCH

- DRAW YOUR HOME
- ITEMIZE YOUR DEVICE LIST
- SELECT YOUR DEVICE LOCATION(S)
- RESEARCH MANUFACTURERS: ASK FRIENDS/FAMILY, PRODUCT REVIEWS (GOOGLE SEARCH "WYZE CAMERA REVIEWS"), CHECK PRICES - DEVICE COSTS, ONGOING COSTS,

PART 1 – HOME SECURITY: UNDERSTAND WIFI

My Network



Internet

- Download speed (how quickly can you pull data down)
- Upload speed (how quickly can you push data out)
- Sample: 15/2 (15mb download 2mb upload)
- **Sample:** 50/10

Look at your provider bill

Confirm by downloading an Internet Speed Test App – "Speedtest by Ookla"

Router Capability

How many devices can my router efficiently handle

Router Speed

- How fast can my router move data (wifi vs cable)
- **Sample: wifi 54mb, 300mb, ethernet cable 100mb, 1000 mb (1gb)**

Look for your router model on the Internet

PART 1 – HOME SECURITY: UNDERSTAND WIFI

Handshaking



Hi – how are you Pleased to meet you



Hello, are you there? $\leftarrow --- \rightarrow$ Yes I am

PART 1 - HOME SECURITY: SIMPLE

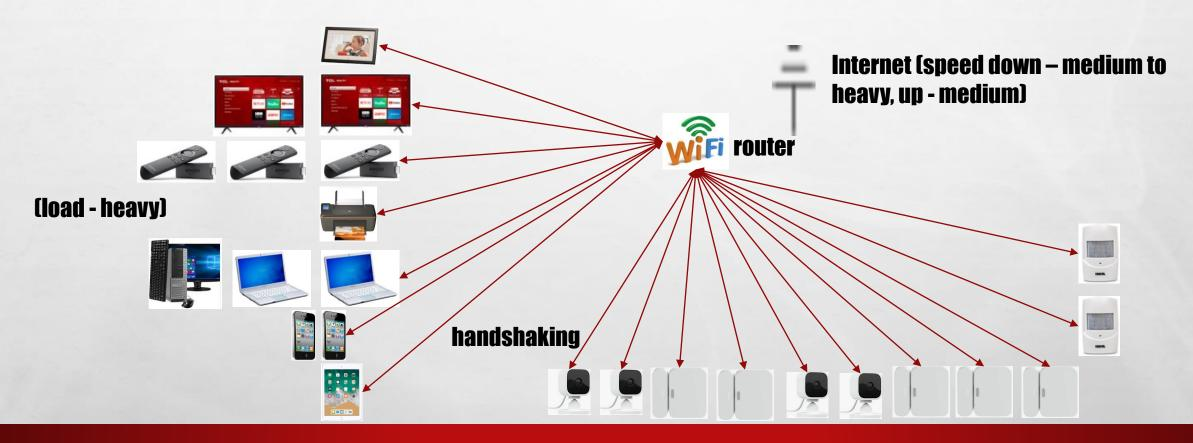
Internet (speed down - low / up low) handshaking

BRENT COOKE

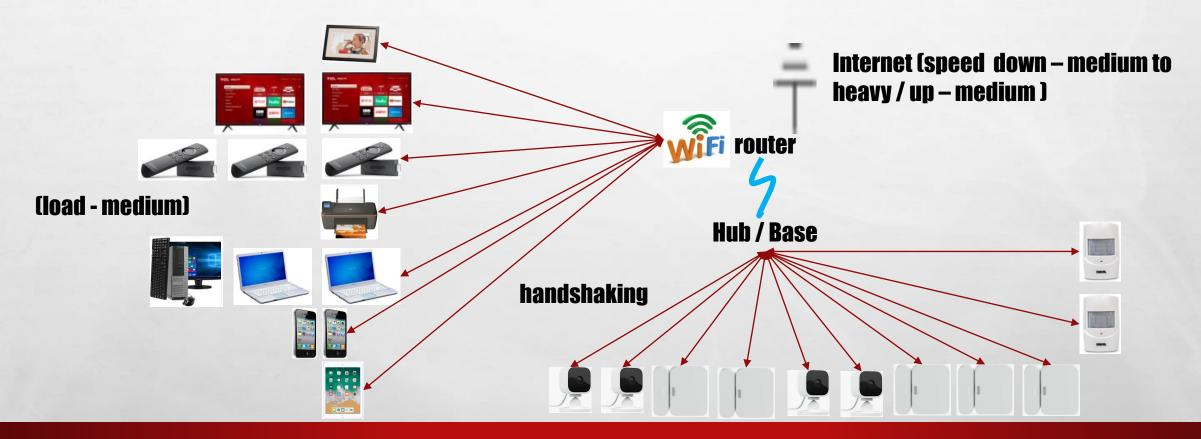
(load - light)

14

PART 1 - HOME SECURITY: COMPLEX




PART 1 - HOME SECURITY: COMPLEX



MANUFACTURERS









Others

MANUFACTURERS

	Camera SD Card Y / N	Camera Cloud Y / N	Hub Y/N	Camera # and \$\$	Doorbell # and \$\$	Motion Sensor # and \$\$	Door Sensor # and \$\$	Wall Plug # and \$\$	Android iPhone	Mthly Fee \$\$\$	Reviews
Nest											
Blink											
Wyze											
Ring											
Simpli Safe											

BRENT COOKE

PART 1 — HOME SECURITY: DESIGN



Use Page 11 & 18 Draw your house Place your devices

PART 1 — HOME SECURITY: DESIGN



Use Page 11 & 18 Draw your house Place your devices

NOTES & QUESTIONS

BRENT COOKE